

# BNP 220 Pressure Blast Cabinet





Clean Peen Deburr **Finish** 

Model BNP 220P-900 CDC-1

For tough cleaning jobs, pressure blasting delivers higher abrasive velocity for greater impact intensity, compared to suction blasting, and can increase your production rate by as much as 300 percent. Available in conventional and ergonomic sit-down styles.

# Common **Applications**

- Remove rust, mill scale, heat scale, and carbon buildup from metals
- Strip paint, powder coating, plating, and anodizing from parts for rework
- Eliminate burrs, parting lines, flashings, and other defects from castings and injection-molded parts
- · Extract residual sand from castings
- · Beautify steel, stainless steel, aluminum, brass and other metals with a uniform matte finish
- · Etch artwork and lettering into glass, stone, plastics, metal and other materials
- · Clean release agents and material buildup from molds

# **BNP 220 Pressure Cabinets Feature:** Safety

- ✓ Full-length, neoprene-on-fabric gloves resist wear and protect operator.
- ✓ Ceiling-mounted, two-tube fluorescent light fixture with abrasive resistant Lexan® cover for extraordinary visibility.
- ✓ Safety interlocks interrupt blasting if either door is opened.
- ✓ Adjustable, heavy-duty chromed latches seal doors tight through years of service.

# **Productivity**

- ✓ High efficiency, 2.0 cubic foot capacity, ASMEcoded pressure vessel, fitted with 1" ID piping, industrial-quality blast hose and couplings, and cabinet integrated controls.
- ✓ Unique Air Logic system (pilot actuated) to maximize air Air-powered vertical lift door flow to the nozzle.
- ✓ Double-wall, sound-insulated doors, with industrialquality lift-off hinges.
- ✓ 14-gauge steel all-welded construction, with precisely formed bends, forms a rigid, long-lasting cabinet shell.

#### Convenience

- ✓ Tilt-out window, for tool-free glass changes in minutes.
- ✓ Pressure regulator, gauge, and electric switch mounted within easy reach.
- ✓ Built-in blow-off gun helps keep dust inside the cabinet, not on your floor.



# **Tungsten Carbide Blast Nozzle**

The standard No. 3 tungsten carbide nozzle is perfect for most blasting, while the optional boron carbide nozzles stand up to hundreds of hours of blasting with aluminum oxide or other aggressive abrasives.

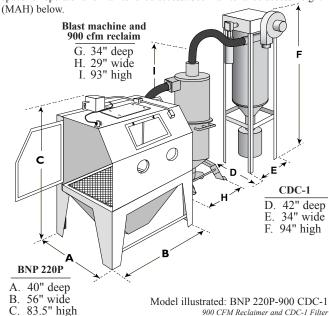
# **Popular Accessories**

- · A-300 automation kit
- · Adjustable gun mount
- · Adjustable vortex tube
- Alox Kit (for harsh media)
- Anti-fatigue mat
- · Armrest assembly
- Curtains (black or white)
- · HEPA filter
- · ManometerkKit
- Noise reduction arm port baffles
- · Timed door release
- 20" and 30" dia. turntables with or without work car and 8 foot track assembly

# SPECIFICATIONS

### COMPLETE SYSTEM

Space required depends on configurations, options and work flow. Allow space for operator and maintenance access. See maintenance access height



# **CABINET**

# Working Chamber Size Ergonomic Configuration

50" wide (1270 mm)

39" deep (991 mm)\*

43" high (1092 mm)

\*(for Ergo models add 12 inches to depth)

#### Window Size (safety glass)

19.5" wide (495 mm)

12.5" high (318 mm)

#### **Door Dimensions**

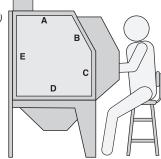
**A**. 27" (686mm)

**B**. 20.5" (521mm)

C. 19.5" (495mm)

**D**. 36.5" (927mm)

**E**. 38" (965mm)



#### **DUST COLLECTORS**

ZERO RP dust collectors trap 99.7% of dust particles down to 0.5 micron.

#### CDC-1

CDC-1 dust collectors come in three sizes;  $300\,\mathrm{cfm}$ ,  $600\,\mathrm{cfm}$ , and  $900\,\mathrm{cfm}$ . The cartridges are pulse-cleaned by pressing the manual pulse-valve to clear the filter of dust. Dimensions are 34'' wide, 42'' deep (with motor housing) and 94'' high. MAH is  $11\,\mathrm{ft}$  for the  $300\,\mathrm{cfm}$  and  $600\,\mathrm{cfm}$  units and  $12\text{-}1/2\,\mathrm{ft}$  for the  $900\,\mathrm{cfm}$  unit.

### RPC-2

The RPC-2 has two cartridges which provide 470 sq ft of filter area. The cartridges are automatically pulse-cleaned for maximum filter efficiency. Dimensions are: 56" wide (with motor housing) by 30" deep by 67.5" high. The MAH for the RPC-2 series is 8 ft 10 inches.

#### RPH-2

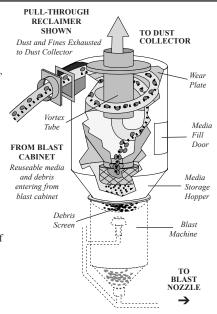
The RPH-2 has a filter area of 470 sq ft; the RPH-3 has a 705 sq ft filter area. Both have a built-in hopper to minimize dust-handling. At each pulse, dust falls first into the hopper and then into a disposal drum or bag beneath it. The operator never handles the dust—an important safety feature. RPH dust collector dimensions are: 56' wide (with motor housing) by 36" deep by 115" high. The RPH is designed to allow outdoor installation. The MAH for the RPH collectors is 15 ft 2 inch.

# **BLAST/ RECLAIM SYSTEM**

Our exclusive media reclaimers continuously extract dust and debris and return properly sized, usable media to the blast system. The standard reclaimer handles all non-metallic media. For metalic media, choose from the two PM models below.

The reclaimer, mounted atop the pressure vessel, automatically refills the blast system with clean, recycled media.

The versatile design of our larger reclaimers lets you quickly adapt the system to your changing needs.



# **METALLIC MEDIA**

For steel media applications, the reclaimer, flex hose, and adaptors must be appropriately sized. Rubber curtains are recommended. "M" in cabinet model signifies cabinet is steel-ready (see below). Contact your local distributor for field conversion information.

# **NOZZLES**

#### **AIR REQUIREMENTS**

| NOZZLE       | NOZZLE<br>ORIFICE | CFM at<br>80 PSI | M <sup>3</sup> /Min at 5,5 BAR | CFM at<br>100 PSI | M <sup>3</sup> /Min at<br>7 BAR |
|--------------|-------------------|------------------|--------------------------------|-------------------|---------------------------------|
| No. <b>3</b> | 3/16"             | 38               | 1,08                           | 45                | 1,3                             |

BNP-220 cabinets come with a No. 3 tungsten carbide nozzle.

#### **ELECTRICAL**

**900 CFM**  $(25 \text{ m}^3/\text{m})$  2HP, 220V, 3PH, 60HZ, (1.5 KW, 220 V, 3 PH, 50 HZ); (For three phase motors, specify 230v or 460v.)

| ORDERING INFORMATION |                         |                     |                        |                     |  |  |  |  |
|----------------------|-------------------------|---------------------|------------------------|---------------------|--|--|--|--|
| Model-Recl-D/C       | Conv.<br>Three<br>Phase | Ship Wt.            | Ergo<br>Three<br>Phase | Ship Wt.            |  |  |  |  |
| BNP-220P-900 CDC-1   | 28169                   | 1,445 (655)         | 28376                  | 1,445 (655)         |  |  |  |  |
| BNP-220P-900 RPC-2   | 19971                   | <b>1,815</b> (823)  | 25061                  | 1,815 (823)         |  |  |  |  |
| BNP-220P-900 RPH-2   | 24193                   | <b>2,265</b> (1027) | 25040                  | <b>2,265</b> (1027) |  |  |  |  |
| BNP-220PM-900 CDC-1  | 28170                   | 1,445 (655)         | 28377                  | <b>1,490</b> (676)  |  |  |  |  |
| BNP-220PM-900 RPC -2 | 27454                   | 1,815 (823)         | 27456                  | <b>1,770</b> (802)  |  |  |  |  |
| BNP-220PM-900 RPH-2  | 27455                   | <b>2,265</b> (1027) | 27457                  | <b>2,345</b> (1064) |  |  |  |  |

Distributed By:

ISO 9001 certified. Clemco is committed to continuous product improvement. Specifications are subject to change without notice.